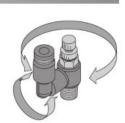


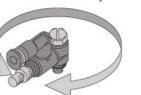
## Push-In Fitting Type Speed Control Valve Speed Controller Series

Rotatable Resin Body and Fitting(JSS Type)

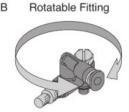


• Rotatable Body A / B
Direction and Fitting part.
Easy Tube Insertion /
Disconnection(JSM Type)

Rotatable Resin Body A Rotatable Resin Body B







Union type has been renewed to Small union type.

Achieved downsizing of Union type.

Optional Selection of Body Color (light-gray) and Clean-Room Package.

Fluorine-based grease is used on O-ring for clean-room package. Products are packed in a clean room equivalent to ISO class 6 after cleaning.

YLVE TU

MAKE-TO-ORDER Tech

406

Selfa Catalian Selfa Stainless

PP Series

Constant Flow Series

Throttle Needle Value Series

PP Series

> Anti-spatter Series

Quick Enhaust Value Series

Value Saries Fixad orlice

Resultable Sele

Presum Gauge Series Check Walve -Easily-understandable-video-about-the characteristics of-Speed controller-is available. http://en.pisco.co.jp/product/detail/b/b01/

